

HX65A TRACKED EXCAVATOR





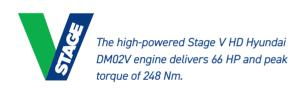


PRODUCTIVITY & PERFORMANCE

The highly efficient Stage V HD Hyundai engine enhances fuel efficiency yet still offers industry-leading performance, along with low noise and vibration. And thanks to its optimised design and counterweight, the HX65A has the best work stability in its class.

Greater efficiency

The new HD Hyundai engine increases fuel efficiency by 6% compared to the previous model, while having the highest torque in its class. And with a DOC + DPF installed, it doesn't need any extra additives.







Lifting force has been increased massively by installing a heavy counterweight. It also enables the best working stability in its class.

Improved engine cowl air vent


Increasing the vent hole of the engine cowl by 76% has improved engine cooling and durability and reduced noise.

Reinforced bushing application

Durability is enhanced by applying dimple bushing to the boom pin area.







Complete durability

A double layer air cleaner blocks dust from the engine, which optimises the air filter replacement and the engine's durability.

Optimal hydraulic pipeline layout

The hydraulic pipes are placed at the top of the boom to prevent damage when working in narrow trenches.

Seamless performance >

By designing everything in-house, HD Hyundai has created the perfect synergy between engine and machine, with reduced noise and vibration enhancing operator comfort.



Powerful track motors provide

unrivaled performance and

traction.



COMFORT & EASE OF USE

In the new HX65A, comfort and efficiency go hand in hand. The standard proportional joysticks improve operating while the new 7- inch cluster makes diagnosing your machine as easy as possible. More space, better visibility and enhanced features make sure the operator enjoys a comfortable working environment.

Intelligent & wide cluster

The new layout increases the operator's comfort and productivity thanks to an increase in space, better visibility and new tools.

▶ New 7-inch touchscreen cluster

The new cluster maximises operator productivity by providing integrated, easy access to all necessary information, from the outside temperature to the power modes and hydraulics settings, on a highly readable screen.







The proportional joysticks as standard will greatly improve the operability of your machine and your attachments.

Smooth operation

A proven, high-quality RCV (Remote Control Valve) lever has been added to improve operating and let you personalise settings such as attachment control.

Bluetooth Radio B

Conveniently located radio with hands-free audio functions.







Comfort in all weathers

Standard air conditioning has been improved in the front and rear, while a 3-level, adjustable heated seat ensures maximum comfort.



▼ Push button start

An innovative machine requires convenient modern functions like the button-type ignition key with start & stop function, plus added USB ports.

HX65A **5**



SAFETY

HD Hyundai excavators don't just meet the required safety standards, they exceed them. The HX65A includes multiple safety tools as standard like Auto safety locks on boom, arm and dozer blade cylinder, while a rear view camera ensures the safest working environment possible.

Max visibility

Visibility is key while working. That's why the HX65A can be optionally equipped with a rear-view camera.







▶ LED lamps

For added safety, LED lamps are used in all the worklights with the boom worklights recessed to help prevent damage when working.

Seat belt warning alarm

If the seat belt is not buckled when the ignition key is turned, an alarm is sounded, along with a continuous visual alert.

Auto Safety Lock

The Auto Safety Lock prevents unintended operation due to the excavator not being controlled solely by the RCV lever.





•

SERVICEABILITY & TELEMATICS

The HX65A is designed to offer simple daily inspections of all major parts and quick, easy maintenance. All parts are accessible from ground level through extra wide opening cowl doors.

Reinforced Bushings

Dimple bushings on the boom pins reinforce durability and extend the grease-period of the machine.

Added Toolbox

Increased storage space with additional toolbox.

Double air cleaners

Dual air cleaners give increased filtration ensuring maximum engine life and long service intervals.

▶ Optimal placement of filters

Large engine hood and easy ground level access to daily checks and filters.



HiMXTE

It's convenient, easy and valuable. Hi MATE, HD Hyundai's remote management system, utilises GPS-satellite technology to provide customers with the highest level of service and product support available.

Increase productivity

By providing information such as service hours, idle time and fuel consumption, Hi MATE saves you money and improves productivity. Service alerts enable better maintenance planning.

Monitor your machines

Hi MATE's real-time location information allows convenient monitoring of your equipment via the Hi MATE website or mobile app.

Improve Security

Protect your equipment from theft or unauthorised usage. Hi MATE's geofencing alerts notify you automatically when a machine leaves a predetermined zone.

Mobile fleet app

Our new mobile app provides all the information you need to run your equipment more efficiently and economically. It has been optimised for fleet management, providing health insights based on telematic technology to keep your machines working at maximum performance.





Keeping you covered

HD Hyundai Genuine Parts and accessories are designed to keep your machine running at optimum performance, with 24-hour delivery across our dealer network. HD Hyundai Standard and Extended Warranty Programmes provide peace of mind and give you full control over your operating costs.





HX65A SPECIFICATIONS

SPECIFICATIONS	HX65A		
ENGINE			
Maker / Model	HCE / DM02VB (D24)		
Туре	4-cycle, turbocharged, intercooled, electronic controlled diesel engine		
Gross Power @ 2400 rpm	48.5 kW (65.9 hp)		
Net Power @ 2400 rpm	47 kW (63.9 hp)		
Max. Power @ 2400 rpm	48.5 kW (65.9 hp)		
Peak Torque	248 N·m at 183 rpm		
Displacement	2,392ℓ		
Starting Motor	12V x 2.5 kW		
Alternator	13.5V-90A		

HYDRAULIC SYSTEM			
Open Centre hydraulic system with two hydraulic pumps			
MAIN PUMP			
Type Variable displacement tandem axial piston pumps			
Max. flow 2 x 55 l/min			
PILOT PUMP			
Type Two gear pumps (pilot + swing, swivel, dozer)			
Max. flow	38.4 + 9.5 l/min		

HYDRAULIC MOTORS			
Travel	rel Two fixed displacement axial piston mot		
Swing		Fixed displacement axial piston motor	
RELIEF VALVE S	ETTING		
Implement circuit	S	220 kgf/cm² (3130 psi)	
Travel		350 kgf/cm² (4980 psi)	
Swing circuit	230 kgf/cm² (3280 psi)		
Pilot circuit	30 kgf/cm² (426 psi)		
HYDRAULIC CY	LINDERS		
	Boom:	1-110 x 715 mm	
No. of cylinder Arm:		1-90 x 850 mm	
bore × stroke	Bucket:	1-80 x 660 mm	
Blade:		2-110 x 224 mm	

DRIVES & BRAKES		
Drive method	Fully Hydrostatic Type	
Drive motor	Two Axial Piston Motors, In-Shoe Design	
Reduction System	Planetary Reduction Gear	
Max. Drawbar Pull	5.221 kgf	
Max. Travel Speed (High / Low)	2.2 / 4.2 km/h	
Gradeability	35° (70%)	

CONTROLS

(

Pilot pressure operated joysticks and pedals with detachable lever provide almost effortless and fatiqueless operation.

and rangueress operation		
Pilot control	Two Joysticks with One Safety Lever (LH): Swing and Arm, (RH): Boom and Bucket	
Traveling and Steering	Two Levers With Pedals	
Engine throttle	Electric, Dial Type	

SPECIFICATIONS	HX65A		
SWING SYSTEM			
Swing motor	Fixed displacement axial piston motor		
Swing reduction	2 - stage planetary		
Swing bearing lubrication	Grease-Bathed		
Swing brake	Multi wet disc		
Swing speed	9.4 rpm		

CAPACITIES		
	liter	
Fuel tank	125	
Engine coolant	11	
Engine oil	8.6	
Swing device	1.5	
Final drive	1	
Hydraulic system (including tank)	120	
Hydraulic tank	70	

UNDERCARRIAGE

The-X-leg type-center frame-is integrally welded with reinforced box section track frames. The-undercarriage includes lubricated rollers, idlers, track adjusters with shock absorbing springs and sprockets, and a track chain with double or triple grouser shoes

absorbing springs and sprockers, and a track chain with double of triple grouser snoes			
Centre frame	X-Leg type		
Track frame	Pentaganol box type		
No. of shoes on each side	76		
No. of carrier roller	2x1		
No. of track roller	2 x 5		
Rail guard	Option for steel tracks		

OPERATING WEIGHT (APPROXIMATE)

Operating weight, including 3000 mm boom, 1600mm arm, SAE heaped 0.18 m³ bucket, lubricant, coolant, full fuel tank, full hydraulic tank and all standard equipment.

OPERATING WEIGHT				
Туре	Shoe type	Shoe width	Operating weight	Ground pressure
	Rubber tracks	400 mm	6080 kg	0.35 kgf/cm²
HX65A	Steel tracks w/rubber pads	400 mm	6460 kg	0.37 kgf/cm²
	stard to also	200	/2F0 I	0.20 1(/2

SOUND LEVEL	
Exterior sound level (EN474-1: 2006 and 2000/14/EC) LWA	99 dB (EU only)
Interior sound level (EN474-1: 2006 and 2000/14/EC) LPA	76 dB

AIR CONDITIONING SYSTEM

The air conditioning system contains fluorinated greenhouse gas refrigerant R134a (Global Warming Potential = 1430). The system contains 0.65 kg of refrigerant representing a $\mathrm{CO_2}$ equivalent of 0.93 metric tonnes.

DIGGING FORCE				
Boom	Length	mm	3000	
Arm	Length	mm	1600	1900
	SAE	kN	37	37
Bucket digging force		kgf	3763	3763
	ISO	kN	42	42
		kgf	4292	4292
Arm crowd force	SAE	kN	27	24
		kgf	2779	2476
	ISO	kN	28	25
		kgf	2886	2591

HD HYUNDAI

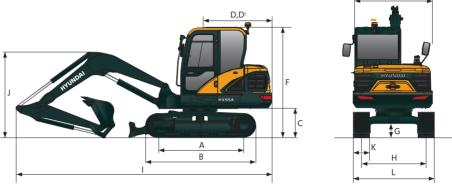


HX65A

DIMENSIONS & WORKING RANGE

HX65A MONO BOOM DIMENSIONS

3.0 Mono boom, 1.6m, 1.9m Arm, Front dozer

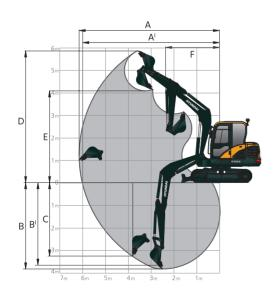


•

Α	Tumbler distance	2010
В	Overall length of crawler	2544
С	Ground clearance of upper structure	687
D	Tail swing radius	1650
D'	Rear-end length	1650
Е	Overall width of upper structure	1850
F	Overall height of cab	1695
G	Min. Ground clearance	271
Н	Track gauge	1500

		4	Uni	it : mr
	Boom length		3000	
	Arm length	160	0 1900	
Т	Overall length	599	5 5970	
J	Overall height of boom	259	5 2595	
K	Track shoe width	400	400	
L	Overall width	190	0 1900	

HX65A WORKING RANGE



			Unit:mn					
Вос	om length	3000						
Arn	n length	1600	1900					
Α	Max. Digging reach	6150	6450					
Α'	Max. Digging reach on ground	6020	6320					
В	Max. Digging reach depth	3770	4070					
В'	Max. Digging reach depth (8' level)	3380	3720					
С	Max. Vertical wall digging depth	3230	3600					
D	Max. Digging height	5760	5980					
Е	Max. Dumping height	4000	4210					
F	Min. Swing radius	2375	2410					







HX65A

LIFTING CAPACITY



HX65A

3.0 m boom, 1.6 m arm equipped with 285kg counter weight and 400mm tracks

Lift-point radius																	At max. Reach							
Lift-po heigh	Lift-point		2.0	m		3.0m					4.0	m			5.0) m			Cap	Reach				
m m	ıt															=						m		
Dozer Bl	ade	Down	Up	Down	Up	Down	Up	Down	Up	Down	Up	Down	Up	Down	Up	Down	Up	Down	Up	Down	Up			
4.0m	kg									*1220	*1220	*1220	1150					*1280	*1280	1130	1040	4.26		
3.0m	kg									*1270	*1270	1240	1140					*1240	1020	900	830	4.87		
2.0m	kg					*1960	*1960	1840	1680	*1500	1360	1200	1100	*1320	960	850	780	*1250	910	800	740	5.18		
1.0m	kg					*2600	2000	1720	1560	*1760	1310	1140	1040	*1410	940	830	760	*1330	880	770	710	5.24		
0.0m	kg					*2850	1940	1660	1500	*1920	1270	1110	1010	*1450	930	810	740	*1420	900	800	730	5.09		
-1.0m	kg	*3080	*3080	*3080	2840	*2750	1920	1650	1490	*1890	1260	1100	1000					*1480	1020	890	810	4.67		
-2.0m	kg	*3610	*3610	3260	2900	*2290	1950	1670	1520									*1530	1330	1160	1060	3.90		

3.0 m boom, 1.9 m arm equipped with 285kg counter weight and 400mm tracks

		Lift-point radius															At max. Reach									
Lift-point height m			1.0	m			2.0 m				3.0m				4.0 m				5.0 m				Capacity			Reach
		·				·																				m
Dozer B	ade	Down	Up	Down	Up	Down	Up	Down	Up	Down	Up	Down	Up	Down	Up	Down	Up	Down	Up	Down	Up	Down	Up	Down	Up	
5.0m	kg																					*1200	*1200	*1200	*1200	3.64
4.0m	kg													*1060	*1060	*1060	*1060					*1080	*1080	1000	920	4.63
3.0m	kg													*1140	*1140	*1140	*1140	*1160	990	880	810	*1020	930	820	750	5.19
2.0m	kg									*1730	*1730	*1730	1710	*1380	1380	1210	1110	*1240	970	860	790	*1020	840	740	680	5.47
1.0m	kg									*2430	2030	1750	1580	*1680	1320	1160	1060	*1360	950	840	760	*1080	810	720	650	5.54
0.0m	kg					*1480	*1480	*1480	*1480	*2810	1950	1670	1510	*1880	1270	1110	1010	*1440	930	810	740	*1210	830	730	670	5.39
-1.0m	kg	*1920	*1920	*1920	*1920	*2710	*2710	*2710	*2710	*2820	1920	1640	1490	*1920	1250	1090	990	*1380	920	810	740	*1380	920	810	740	5.01
-2.0m	kg	*3140	*3140	*3140	*3140	*4070	3990	3230	2860	*2480	1940	1660	1500	*1670	1260	1100	1000					*1440	1140	1000	910	4.31
-3.0m	kg					*2450	*2450	*2450	*2450	*1430	*1430	*1430	*1430									*1400	*1400	*1400	*1400	3.02

3.0 m boom, 1.9 m arm equipped with 335kg counter weight and 400mm tracks

		Lift-point radius															At max. Reach									
Lift-po			1.0	m			2.0 m				3.0m				4.0 m				5.0 m				Cap		Reach	
height m		•		=	∞)	·		=												=						m
Dozer Bl	lade	Down	Up	Down	Up	Down	Up	Down	Up	Down	Up	Down	Up	Down	Up	Down	Up	Down	Up	Down	Up	Down	Up	Down	Up	
5.0m	kg																					*1200	*1200	*1200	*1200	3.64
4.0m	kg													*1060	*1060	*1060	*1060					*1080	*1080	1020	940	4.63
3.0m	kg													*1140	*1140	*1140	*1140	*1160	1010	900	830	*1020	950	840	770	5.19
2.0m	kg									*1730	*1730	*1730	*1730	*1380	*1380	1240	1140	*1240	1000	880	810	*1020	860	760	700	5.47
1.0m	kg									*2430	2070	1790	1620	*1680	1350	1180	1080	*1360	970	860	780	*1080	830	730	670	5.54
0.0m	kg					*1480	*1480	*1480	*1480	*2810	1990	1710	1550	*1880	1300	1140	1040	*1440	950	840	760	*1210	850	750	690	5.39
-1.0m	kg	*1920	*1920	*1920	*1920	*2710	*2710	*2710	*2710	*2820	1970	1680	1520	*1920	1280	1120	1020	*1380	940	830	760	*1380	940	830	760	5.01
-2.0m	kg	*3140	*3140	*3140	*3140	*4070	*4070	*4070	2930	*2480	1980	1700	1540	*1670	1290	1130	1030					*1440	1170	1030	940	4.31
-3.0m	kg					*2450	*2450	*2450	*2450	*1430	*1430	*1430	*1430									*1400	*1400	*1400	*1400	3.02

- 1. Lifting capacities are based on ISO 10567.
- $2. Lifting \ capacity \ of \ the \ HX \ A-series \ does \ not \ exceed \ 75\% \ of \ tipping \ load \ with \ the \ machine \ on \ firm, \ level \ ground \ or \ 87\% \ of \ full \ hydraulic \ capacity.$
- 3. The Lift-point is bucket pivot mounting pin on the arm (without bucket mass).
- 4. (*) indicates load limited by hydraulic capacity.
- $5. \ Caution: please \ be \ aware \ of \ the \ local \ regulations \ and \ instructions \ for \ lifting \ operations.$







HX65A

STANDARD/OPTIONAL EQUIPMENT

MACHINE EQUIPMENT	STD	ОРТ
Arm 1600 mm	•	
Arm 1900 mm (long)		•
Arm safety valves	•	
Boom 3000 mm	•	
Boom safety valves	•	
Quick coupler HD Hyundai + hook push		•
Quick coupler HD Hyundai + hook slide		•
With control linkage	•	
Counterweight 235 kg	•	
Counterweight 335 kg		•
Counterweight 435 kg		•
Rotation piping prop.		•
Breaker & clamshell piping prop.	•	
Quick coupler piping		•
Dozer blade safety valve	•	
Tracks 400 mm (rubber)	•	
Tracks 400 mm + rubber pads		•
Tracks 500 mm + rubber pads		•
Tracks 380 mm (steel)		•
Tracks 450 mm (steel)		•
Roadliners 500 mm		•
Track guard 2EA		•
Proportional joysticks	•	
Adjustable heatable seat (fabric)	•	
Adjustable seat (pvc)		•
Radio & USB	•	
Standard Key		•
Smart Key + Start Button	•	
Fuel filler pump		•
Customized painting	•	
Boom light (LED)	•	
Front + Rear LED working light on cabin	•	
Beacon lamp LED		•
Rearview camera		•
Accumulator	•	
FOG Protection (top)		•
FOG Protection (front + top)		•
Travel alarm		•
HiMATE		•
Hydr. oil - VG46	•	
Hydr. oil - tropical region VG68		•
Hydr. oil - cold region VG32		•
Bio degr. oil Panolin VG 46		•

(







^{*} Standard and optional equipment may vary. Contact your HD Hyundai dealer for more information. The machine may vary according to International standards.

 $[\]mbox{\ensuremath{^{\star}}}$ The photos may include attachments and optional equipment that are not available in your area.

 $^{{}^{\}star}$ Materials and specifications are subject to change without advance notice.







HD Hyundai Construction Equipment Europe nv, Hyundailaan 4, 3980 Tessenderlo, Belgium. Tel: (32) 14-56-2200 Fax: (32) 14-59-3405

Specifications and design are subject to change without notice. Pictures of HD Hyundai Construction Equipment Europe products may show other than standard equipment.

READY TO CHANGE YOUR WORLD?

Contact your HD Hyundai dealer. hyundai-ce.eu/en/dealer-locator

